



### Disclaimer

This document and any information provided in this presentation (the "Presentation") has been prepared by Paratus Energy Services Ltd (the "Company") solely for the purposes of providing existing investors and other stakeholders with an update about certain limited aspects of the Company. Nothing in this Presentation shall be relied upon as a promise or representation in this respect, whether as to the past or the future. The Presentation does not constitute or form part of, and should not be construed as, an offer, solicitation or invitation to subscribe for, underwrite or otherwise acquire, any debt or equity securities of the Company or any of its subsidiaries whether now or in the future, nor should it or any part of it form the basis of, or be relied on in connection with, any present or future contract to purchase or subscribe for any such securities of the Company or any of its subsidiaries, nor shall it or any part of it form the basis of or be relied on in connection with any other contract or commitment whatsoever. Any current or future decision to purchase or subscribe for any securities of the Company now or in the future should be made solely on the basis of information contained in offering materials, if any, that may be published by the Company in connection with such statement or sale in the future and not the future and not this Presentation, or on its completeness, accuracy or fairness. No party has made any kind of independent verification of any of the information provided in this Presentation, including any statements with respect to projections or prospects of the Company or its business or the assumptions on which such statements are based, and no party undertakes any obligation to do so. The contents of this Presentation are not to be construed as legal, business, investment or tax advice and each recipient should consult with its own professional advisors for any such matter or advice.

The Company takes no responsibility for any reproduction or redistribution of this Presentation, in whole or in part, to any other person. This Presentation contains summary information only and does not purport to be comprehensive and is not intended to be (and should not be used as) the sole basis of any analysis or other evaluation. The Company has prepared this presentation based on information available to it, including in some cases information derived from public sources that have not been independently verified. Accordingly, no representation, warranty, or undertaking, express or implied, is made by the Company, its affiliates or representatives as to, and no reliance should be placed on, the fairness, accuracy, completeness or correctness of the information or the opinions contained herein, for any purpose whatsoever. Neither the Company nor any of its affiliates or representatives shall have any responsibility or liability whatsoever (for negligence or otherwise) for any loss whatsoever and howsoever arising from any use of this Presentation or its contents or otherwise arising in connection with this Presentation. All information in this Presentation is subject to updating, revision, verification, correction, completion, amendment and may change materially and without notice. In giving this Presentation or to update this Presentation. As such, this Presentation speaks only as of the date hereof.

Matters discussed in this document and any materials distributed in connection with this Presentation may constitute or include forward-looking statements. Forward-looking statements are statements that are not historical facts and may be identified by words such as "believes", "expects", "anticipates", "intends", "estimates", "will", "may", "continues", "should" and similar expressions, including assumptions opinions and views of the company and its subsidiaries or cited from third party sources are solely opinions and forecasts which are subject to risks, uncertainties and other factors that may cause actual events to differ materially from any anticipated development. Forward-looking statements may specifically include statements about the Company's and its subsidiaries (together, the "Paratus Group") (including any member of the Paratus Group) plans, strategies, business prospects, changes and trends in its business and the markets in which it operates. These statements are based on management's current plans, expectations, assumptions and beliefs concerning future events impacting the Company and / or the Paratus Group and therefore involve a number of risks, uncertainties and assumptions that could cause actual results to differ materially from those expressed or implied in the forward-looking statements, which speak only as of the date of this Presentation. Important factors that could cause actual results to differ materially from those in the forward-looking statements include, but are not limited to, management's reliance on third party professional advisors and operational partners and providers, the Company's ability (or inability) to control the operations and governance of certain joint ventures and investment vehicles, oil and energy services and solutions, subsea services market conditions, and offshore drilling market conditions, the cost and timing of capital projects, the performance of operating assets, delay in payment or disputes with customers, the ability to successfully employ operating assets, procure or have access to financing, ability to comply with loan covenants, liquidity and adequacy of cash flow from operations of its subsidiaries and investments, fluctuations in the international price of oil or alternative energy sources, international financial, commodity or currency market conditions, including, in each case, the impact of COVID-19 and related economic conditions, changes in governmental regulations, including in connection with COVID-19, that affect the Paratus Group, increased competition in any of the industries in which the Paratus Group operates, the impact of global economic conditions and global health threats, including in connection with COVID-19, our ability to maintain relationships with suppliers, customers, ioint venture partners, professional advisors, operational partners and providers, employees and other third parties and our ability to maintain relationships with suppliers, customers, ioint venture partners, professional advisors, operational partners and providers, employees and other third parties and our ability to maintain relationships with suppliers, customers, ioint venture partners, professional advisors, operational partners and providers, employees and other third parties and our ability to maintain relationships with suppliers, customers, ioint venture partners, professional advisors, operational partners and providers. business plans, factors related to the offshore drilling, subsea services, and oil and energy services and solutions markets, the impact of global economic conditions, our liquidity and the adequacy of cash flows for our obligations, including the ability of the Company's subsidiaries and investment vehicles to pay dividends, political and other uncertainties, the concentration of our revenues in certain geographical jurisdictions, limitations on insurance coverage, our ability to attract and retain skilled personnel on commercially reasonable terms, the level of expected capital expenditures, our expected financing of such capital expenditures, and the timing and cost of completion of capital projects, fluctuations in interest rates or exchange rates and currency devaluations relating to foreign or U.S. monetary policy, tax matters, changes in tax laws, treaties and regulations, tax assessments and liabilities for tax issues, legal and regulatory matters, customs and environmental matters, the potential impacts on our business resulting from climate-change or greenhouse gas legislation or regulations, the impact on our business from climate-change related physical changes or changes in weather patterns, and the occurrence of cybersecurity incidents, attacks or other breaches to our information technology systems, including our rig operating systems. Consequently, no forward-looking statement can be guaranteed and no representation is made that any of these forward-looking statements will come to pass or will be achieved and you are cautioned not to place any undue reliance on any forward-looking statement.

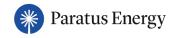
Neither the Company nor any member of the Paratus Group undertakes any obligation to update any forward-looking statements to reflect events or circumstances after the date on which such statement is made or to reflect the occurrence of unanticipated events. New factors emerge from time to time, and it is not possible for us to predict all of these factors. Further, we cannot assess the impact of each such factors on our businesses or the extent to which any factor, or combination of factors, may cause actual results to be materially different from those contained in any forward-looking statement.

THIS PRESENTATION DOES NOT CONSTITUTE A PROSPECTUS OR OTHER REGULATORY APPROVED DOCUMENT AND HAS NOT BEEN PREPARED TO COMPLY WITH RELEVANT EU OR OTHER PROSPECTUS RULES OR REGULATORY REQUIREMENTS. THIS PRESENTATION DOES NOT CONSTITUTE AN OFFER TO SELL OR SOLICITATION OF AN OFFER TO BUY ANY SECURITIES IN ANY JURISDICTION.

This Presentation and the information contained herein are not and is not intended to be an offer of securities for sale in the United States and is not published for the purposes of publication or distribution to persons in the United States (within the meaning of Regulation S under the U.S. Securities Act of 1933, as amended (the "Securities Act")). Any securities referred to herein have not been and will not be registered under the Securities Act and may not be offered or sold in the United States except pursuant to an exemption from the registration requirements of the Securities Act. Neither this document nor any copy of it is intended to be nor may be taken or transmitted into the United States, Australia, Canada or Japan or to any securities analyst or other person in any of those jurisdictions.. Any failure to comply with this restriction or misuse of his Presentation may constitute a violation of United States, Canadian, Australian or Japanese Securities laws. This document nor extracts from it is also not for publication, release or distribution in any other jurisdiction where to do so would constitute a violation of the relevant laws of such jurisdiction nor should it be taken or transmitted into such jurisdiction and persons into whose possession this document comes should inform themselves about and observe any such relevant laws. No money, securities or other consideration is being solicited, and, if sent in response to this Presentation or the information contained herein, will not be accepted.

By viewing this Presentation, the recipient accepts and acknowledges and agrees to be bound by the foregoing limitations.

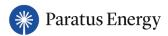
Paratus Group includes Seamex Holdings Ltd. ("SeaMex"), 50% of Seabras Sapura Holding GmbH ("Seabras JV"), and 24% of Archer Limited ("Archer").



## Table of Contents

l.	Pa	aratus Presentation	4
١.	Αļ	ppendix	20
	a.	Seabras JV Overview	21
	b.	SeaMex Overview	35
	c.	Archer Overview	45

# I. Paratus Presentation



### The investment opportunity – 3 things to remember

Serving NOCs in very attractive segments

Attractive exposure to rapidly tightening jackup and PLSV markets facing potential supply shortages, while working for NOCs (with ~70% higher spending in the past 5 years relative to IOCs, demonstrating resilience through the downturn<sup>(1)</sup>)



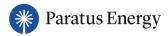
Industry leading cash flow yields through the cycle

Exceptional cash flow generation throughout the recent downturn (~\$1.3bn of Paratus debt retirement since 2015 (2)) with industry leading FCF yields in 2023 and meaningful growth potential going forward



Attractive balance sheet allowing for immediate capital returns

**Robust and efficient** balance sheet (2.5x NIBD/EBITDA<sup>(3)</sup>), backed by long-term contracts and significant asset coverage, with **cash on balance sheet** and **flexibility to immediately return capital to shareholders** 



### A different oil services company

#### **Paratus**

#### Other offshore services companies

# Capital return potential

 Uncapped capacity for capital returns (subject to certain tests), coupled with industry leading free cash flow yields, potentially allowing for significant and immediate dividends  Frequently a range of limitations, including mandatory cash sweeps for debt repayments, restrictive debt indentures or lack of meaningful free cash flows at the moment

#### Customers

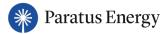
- Exclusively NOCs, which exhibit spending resilience driven beyond just financial motives (i.e. political and economic);
   NOCs have seen 48% increase in spending since 2018<sup>(1)</sup>
- Significant exposure to majors and IOCs, with more volatile capital spending budgets among customers; Majors and IOCs have seen 10% decrease in spending since 2018<sup>(1)</sup>

### Capital structure

- Healthy balance sheet (2.5x net leverage ratio<sup>(2)</sup>), backed by long-term contracts, providing for efficient use of shareholder capital and compelling equity return prospects
- Companies that avoided restructuring can be over-levered legacy capital structures, while restructured players are commonly under-levered with inefficient balance sheets

# Market segment outlook

- Focused on PLSV and jack-up end markets, which are faced with potential of supply shortages that can drive rapidly rising dayrates
- Range of different market outlooks, including potentially slowing US onshore or less tangible recoveries in earlystage services (e.g. seismic) or segments with low stacking and reactivation costs spurring greater supply elasticity



### Investment overview

Strong and diversified asset base of 11 offshore assets, including 5 high-specification jack-up rigs and 6 pipe-laying support vessels, and a 24% stake in Archer, serving NOCs across the globe

2

Attractive end markets in jack-ups (with market utilization >90%) and PLSVs (with demand expected to surpass supply of vessels)

3

Has resiliently generated significant free cash flow during industry downtown, with industry leading free cash flow yield today and further potential upside from increasing dayrates

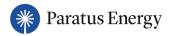
4

Well positioned for immediate and attractive shareholder returns while also representing a platform for long-term growth guided by a commitment to pursuing value maximizing alternatives

5

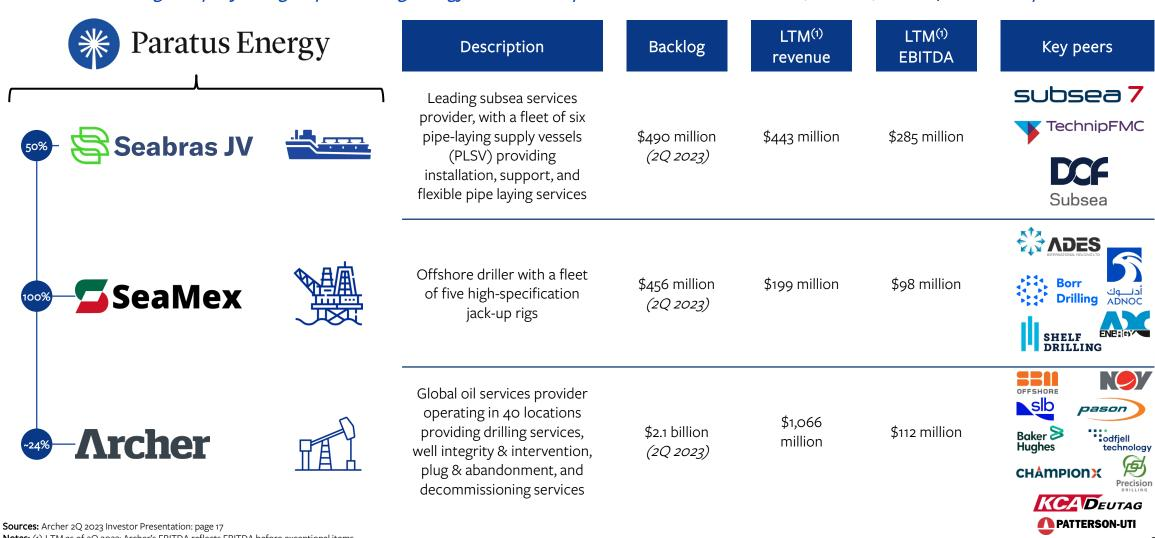
Robust and efficient capital structure (current net leverage ratio of ~2.5x<sup>(1)</sup>) with no maturities until 2026, near-term deleveraging potential, and limited to no debt at SeaMex and Seabras JV



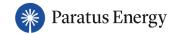


### Paratus at a glance

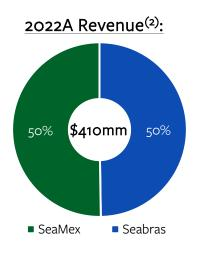
Paratus is a holding company of a group of leading energy services companies inclusive of Seabras JV, SeaMex, and ~24% ownership in Archer







### Paratus by the numbers(1)





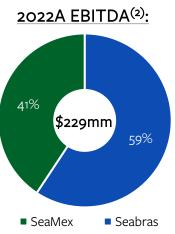
Revenue Backlog as 2Q 2023

~57%

2022A EBITDA Margin<sup>(2)</sup>



2022A EBITDA - Capex Margin<sup>(2)</sup>





2022A Technical Utilization

~10 yrs

Average Fleet Age

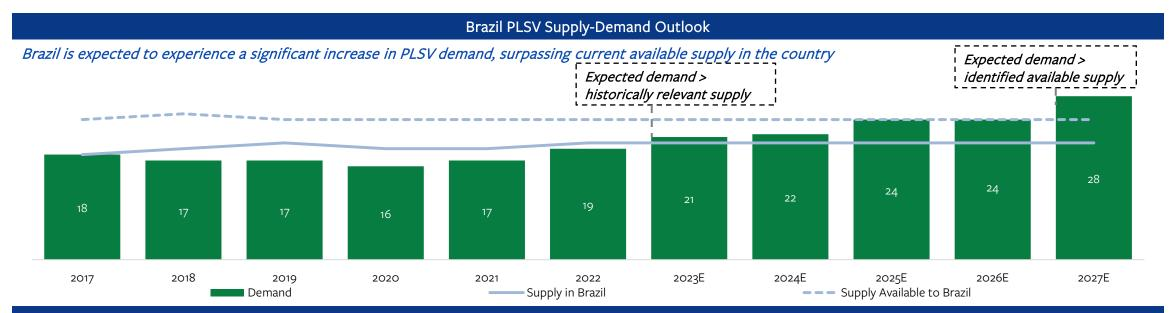


Employees<sup>(3)</sup>





### Attractive end market dynamics

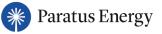


#### High Spec Jack-Up Historical Utilization and Dayrates

Average premium jack-up dayrates during the last 10-year cycle prior to the downturn (2005 – 2014) was ~\$170k/day, with peak dayrates in excess of \$240k/day

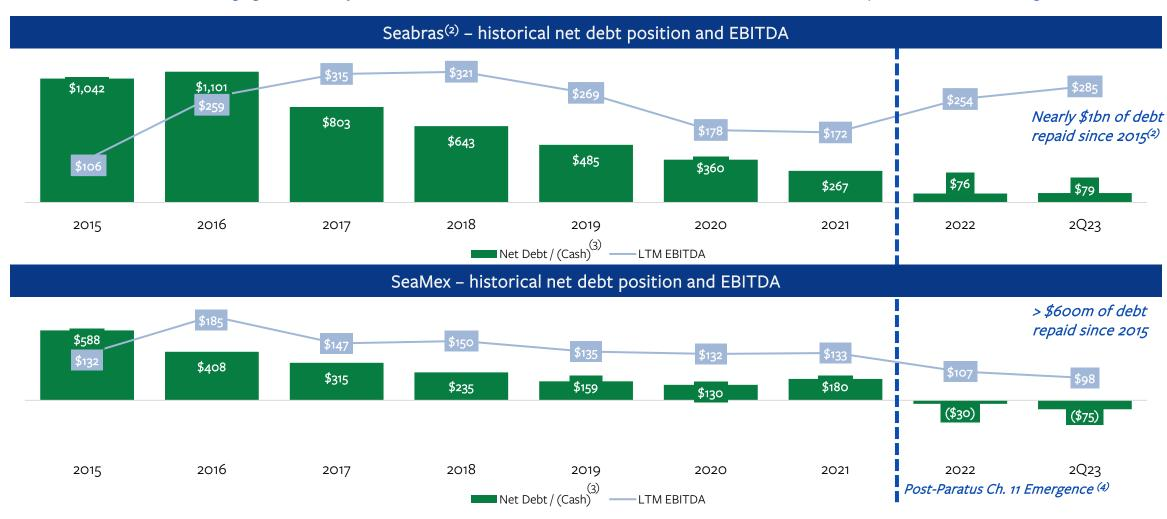


Source: Rystad Energy as of October 2022, DNB Markets, S&P Global



### Significant deleveraging from resilient cash flows through the cycle...

Continued accelerated deleveraging with full early retirement of Seabras Bank Facilities(1) and SeaMex Notes within 18 months post-Paratus Ch. 11 emergence

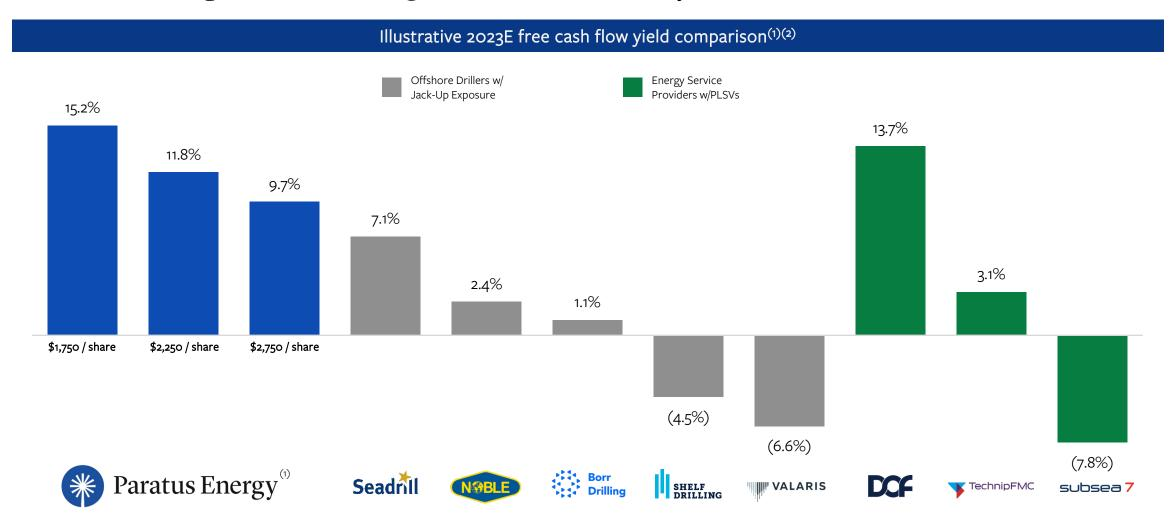


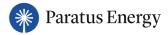
Notes: (1) Bank Facilities refer to two loan agreements – one relating to Diamante and Topazio (totaling approximately \$537 million at issuance) and another relating to Onix, Jade and Rubi (totaling approximately \$769 million at issuance). Following the Bank Facilities repayment, the only outstanding third-party obligation is the Esmeralda vessel financing from the Brazilian Merchant Marine Fund, which has a maturity of 2032 and is collateralized by the Esmeralda Facility"). The company intends to keep the Esmeralda Facility in place as it represents a highly attractive long-term source of funding, backed by the Brazilian Ministry of Transportation. (2) Represents 100% of Seabras net debt / (cash) and EBITDA; Paratus has 50% ownership (3) Figures reflected do not include any intercompany or shareholder loans (4) There was no third-party debt reduction as a result of the Paratus Ch. 11 restructuring





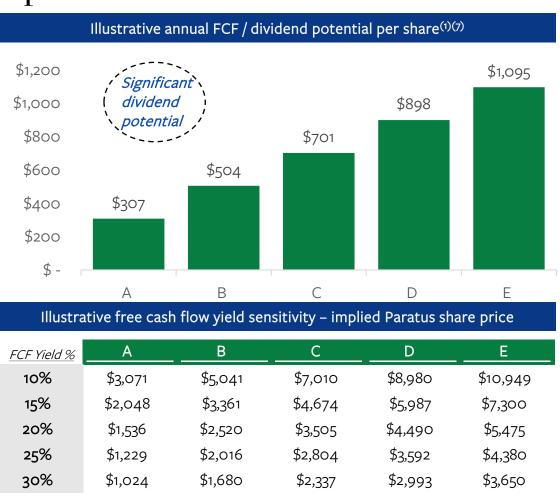
### ... and is well positioned to generate FCF today...





### ...with a highly attractive cash flow growth potential

Illustrative annual free cash flow / dividend potential sensitivity <sup>(1)</sup>							
Dayrate Scenario	A	В	C	D	E		
PLSV	\$200,000	\$230,000	\$260,000	\$290,000	\$320,000		
Jack-Up	115,000	135,000	155,000	175,000	195,000		
Illust. Seabras (50%) EBITDA <sup>(2)</sup>	\$128	\$160	\$193	\$225	\$257		
Illust. SeaMex EBITDA (3)	\$104	\$139	\$175	\$211	\$247		
(-) Paratus Corporate G&A	(6)	(6)	(6)	(6)	(6)		
Illust. Total EBITDA	\$226	\$294	\$362	\$430	\$498		
(-) Normalized Capex <sup>(4)</sup>	(40)	(40)	(40)	(40)	(40)		
(-) Interest / Taxes (4)(5)(6)	(91)	(98)	(106)	(113)	(120)		
Illust. FCF	\$95	\$155	\$216	\$277	\$337		
			1		1		
Illustrative	A: Curre	ent dayrate:	s based on	egacy cont	racts		
scenarios represent	C: Leadi	ng dayrate:	s observed	in current n	narket		
estimations of	E: Furth	E: Further dayrate increase from tightening market					

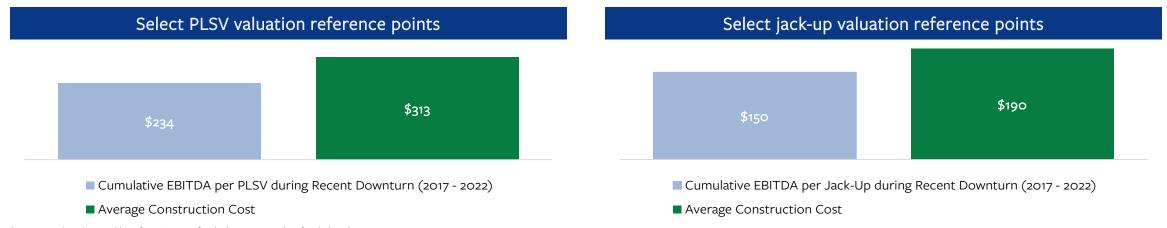


**Notes:** (1) Does not include any potential EBITDA and/or cash flow from Archer (2) For illustrative purposes, assumes daily opex of \$65-70k for PLSVs, \$25mm of SG&A (for 100%), and 98% illustrative utilization; adjusted to reflects Paratus' 50% ownership in Seabras JV (3) For illustrative purposes, assumes daily opex of \$42.5-47.5k for Jack-Ups, \$20mm of SG&A, and 98% illustrative utilization (4) For illustrative purposes, includes amounts for 50% of Seabras JV and 100% of Paratus/SeaMex (5) For illustrative purposes, assumes cash taxes equal to 6% of illustrative sensitivity EBITDA for Seabras JV and 15% of illustrative sensitivity EBITDA for SeaMex; includes estimated annual interest on PESL Notes; and 50% of debt service on Esmeralda facility (6) Assumes \$50m of cash is used to pay down outstanding debt (7) For illustrative purposes reflects ~308k shares outstanding



### Significant value accretion potential

Implied Paratus share price sensitivity <sup>(1)(2)</sup>							
(\$ in millions)			Illust	trative Steel Value / Jac	k-Up		
		\$100	\$120	\$140	\$160	\$180	
	\$240	\$2,078	\$2,402	\$2,727	\$3,052	\$3,376	
Illustrative	\$260	\$2,273	\$2,597	\$2,922	\$3,247	\$3,571	
Steel Value	\$280	\$2,467	\$2,792	\$3,117	\$3,441	\$3,766	
/ PLSV	\$300	\$2,662	\$2,987	\$3,311	\$3,636	\$3,961	
	\$320	\$2,857	\$3,182	\$3,506	\$3,831	\$4,156	



Sources: Archer Share Holder Information as of 04/30/2023, Factset (as of 09/25/2023)

Notes: (1) Based on ~308k of Paratus shares outstanding and net debt balances as of 2Q 2023 (2) Includes value of ~\$32 million attributable to Archer ownership (as of 09/25/2023)






### Flexibility to immediately deliver shareholder capital returns

Shareholder capital returns are allowed subject to satisfying each of the below:									
Minimum cash	<ul> <li>At least \$20 million of unrestricted cash on a pro forma basis</li> </ul>								
2 quarters of cash interest payments	<ul> <li>Paratus having paid Paratus Notes full cash interest in the two prior quarters <u>OR</u></li> <li>Paratus having escrowed such amounts to have satisfied two consecutive quarters of cash interest payments</li> </ul>								
Leverage test	Paratus satisfaction of the following Net Interest-Bearing Debt to LTM EBITDA <sup>(1)</sup> ratios for the appropriate time period:  - Prior to and including June 30, 2024: less than or equal to 3.75x;								

Paratus had cash of \$157mm<sup>(3)</sup> as of Q2 2023 (\$510 on a per share basis) with strong underlying profitability of the asset base

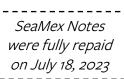
Notes: (1) Net Interest-Bearing Debt ("NIBD") to include (i) Paratus NIBD, which shall be calculated based on consolidated funded interest-bearing debt (subject to adjustments for any project finance debt), less cash and equivalents (including marketable securities), and (ii) Seabras JV ownership percentage (50%) of Seabras JV NIBD. EBITDA to include (i) Paratus consolidated EBITDA, and (ii) Seabras JV ownership percentage (50%) of Seabras JV EBITDA. Calculation of NIBD to LTM EBITDA to be based on most recently available quarterly financial results (2) based on LTM 2923 EBITDA (3) Reflects pro forma for SeaMex Notes repayment

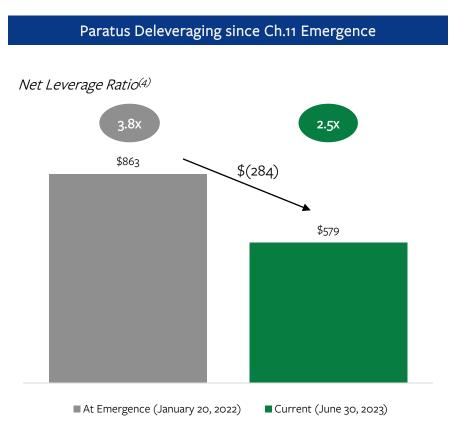




### Group capital structure

Paratus Capital Structure (as of June 30, 2023)							
Paratus Ownership	100%	50% (figures reflect 100%)	100%				
	SeaMex	Seabras JV	Paratus	Paratus Consolidated <sup>(1)</sup>			
Facility	N/A	Esmeralda	PES Notes				
Maturity	-	11/26/32	7/15/26 9.0% Cash or 3.0%				
Rate	-	3.8%	Cash + 6.0% PIK or 10.0% PIK				
Amount	_	\$108	\$715	\$769			
Total Debt	\$0	\$108	\$715	\$769			
(-) Cash and Equivalents <sup>(2)</sup>	(75)	(29)	(68)	(157)			
(-) Marketable Securities <sup>(3)</sup>	-	-	(32)	(32)			
Net Debt / (Cash)	<b>(\$75)</b> <sup>(5)</sup>	\$79	\$615	\$579			
Net Leverage (4)	(o.8x)	0.3x	-	2.5X			







### Leadership

Paratus and its group companies have a strong and diverse team with proven leadership, and decades of technical, operational, and financial expertise in various senior executive and management roles across the energy and maritime sectors globally



Mei Mei Chow, Chairperson of the Board

- Over 25 years of experience at senior and executive management levels, recently serving as an Expert Adviser with a global management consultant on international and cross border M&A projects
- Prior leadership / management roles at Sapura Energy Berhad and the Sime Darby Group



Robert Jensen, Executive Director/ Board Member

 Over 15 years of experience from energy, oil services, and transportation sectors including various positions within asset management, investment banking, and research



James Ayers,
Board Member

- Over 10 years of industry experience with a range of director, officer, and management roles across the maritime sectors
- Currently serves as CEO of Front
   Ocean Management and Company
   Secretary for the affiliates of the
   Hemen related group of companies
   based in Bermuda



Joachim Bale,
Board Member

 Founding partner at Lodbrok Capital with extensive experience in investment management and private equity, including numerous investments in offshore energy companies



Rogerio Salbego, CEO of Seabras JV

- Over 20 years of experience in the Brazilian oil and gas industry, serving as the prior COO of Seabras JV and as a member of the team since inception
- Prior leadership / operational experience at Subsea 7



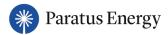
Raphael Siri, CEO of SeaMex

 Over 25 years of global experience in various offshore oil and gas roles, including stints with Sapura Energy Berhad (CEO of Sapura Drilling and SVP QHSE of Sapura Energy Group), Seadrill, Pride International, and Schlumberger



Dag Skindlo, CEO of Archer Ltd.

 Over 30 years of experience in the energy services industry including stints with Schlumberger, Aker Group, and Aquamarine Subsea



### Paratus has strong backing from its largest shareholder, Seatankers

Seatankers Group holds significant interests in oil services, shipping, and diversified industrials, incl. 15 listed companies with a combined EV of \$35bn+

#### Seatankers' Investment Philosophy



Target the #1 position in the Industry



Define position in the cycle and invest accordingly



Shareholder alignment with focus on shareholder returns



Lean and efficient operations



Supportive, long-term shareholder with value creation mindset







**Note:** Seatankers refers to entities including Seatankers Management Company Limited, and, where applicable, its affiliates. The group investment advisors offer investment recommendations to the various boards of the group investment entities for their consideration. The investment entities are ultimately owned by trusts established by John Fredriksen for the benefit of his family members. Mr. Fredriksen is neither a beneficiary nor a trustee of the trusts. Therefore, Mr. Fredriksen has no economic interest in the investment entities or the portfolio companies (described below) and Mr. Fredriksen disclaims any control over such entities, save for any indirect influence he may have with the trusts, in his capacity as the settlor of the trusts.



### Near-term priorities

Deleveraging & Capital Returns

✓ Maintain a robust balance sheet and utilize free cash flow generated by SeaMex and Seabras JV to support deleveraging at Paratus and fund shareholder distributions

Pursue Value Accretive Transactions

✓ Actively pursue value accretive transactions that offer strong returns, support long-term growth, in a disciplined manner with a focus on preserving Paratus' free cash flow potential

Public Listing

✓ Pursue a public listing to access capital markets to enhance trading liquidity

# II.Appendix





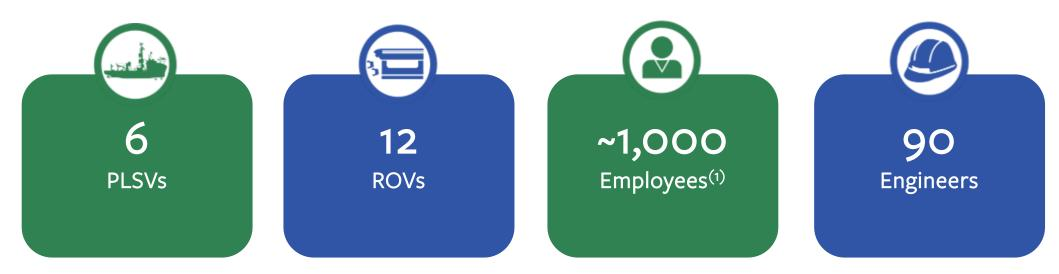


22

### Seabras JV Overview

Seabras JV was founded in 2011 and is headquartered in Rio de Janeiro, Brazil, currently own and operate 6 MPSV/PLSVs

- Seabras JV is a joint venture between Paratus and Sapura Energy Berhad ("Sapura") (each having a 50% ownership stake) that employs over 1,000 people
  - Sapura is a global integrated oil and gas services and solutions provider headquartered and listed in Malaysia that offers a spectrum of capabilities covering the upstream value chain of exploration, development, production, rejuvenation, and decommissioning and abandonment
- Seabras JV owns and operates six multipurpose support vessels (launched between 2014 and 2016 and all currently under long-term contract in Brazil) which provide support, installation, flexible pipe laying, and construction services
  - Seabras JV is a standalone organization and is not operationally dependent on Paratus or Sapura



Notes: (1) As of July 31, 2023



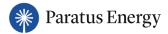
### What is a PLSV?

- Pipe Laying Support Vessels (PLSVs) are specialized vessels used in offshore construction for the installation of subsea flexible pipelines and umbilicals
- Key features:
  - Large deck space for storing and handling flexible equipment
  - Dynamic positioning for precise vessel and positioning during pipe laying operations
  - Cranes for cargo handling and subsea operations
  - Accommodation facilities for crew and project personnel
  - Tensioners to control the tension and alignment of the pipeline during installation
  - Pipe handling equipment and other specialized tools



**PLSV Overview** 

External Link



### Seabras JV Key Highlights



Attractive cash flow profile with minimal working capital requirements and \$490 million in backlog<sup>(1)</sup> via long-term contracts

Low capital expenditures for its MPSV/PLSV fleet that has been well-maintained

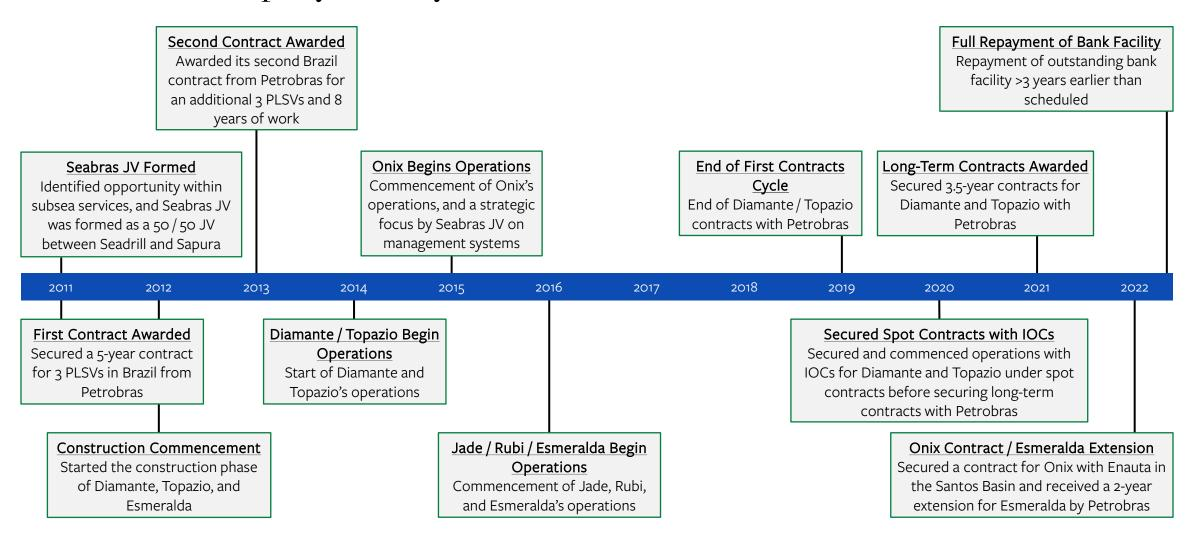
Favorable Brazilian industry outlook driven by attractive oil production costs, significant offshore projects, and expected PLSV demand increase / supply shortages

Strong competitive positioning with significant market share in a high barrier to entry sector and further opportunity for organic growth based on current demand

Notes: (1) As of 2Q23



### Seabras JV Company History






### Seabras JV Management Team

Seabras JV's Management has decades of experience in the offshore subsea services industry, with longstanding commercial relationships and a proven track record of operational excellence

Name / Position	Background
Rogerio Salbego, CEO	<ul> <li>More than two decades of experience in the Brazilian oil and gas industry with expertise in subsea engineering and installation, offshore operations, project management, and client relationships</li> <li>Prior COO of Seabras JV and has been with Seabras JV since inception</li> <li>Additional experience with Subsea 7 and Acergy in various roles including project / operations manager</li> </ul>
Edmundo Falcao, CFO	<ul> <li>Nearly 30 years in various finance roles with 25+ years of experience in the oil and gas industry including exploration and distribution, drilling, floating production storage and offloading (FPSO), and PLSV</li> <li>Seabras JV CFO since 2013, with nearly a decade of experience at Seabras JV</li> <li>Prior experience as CFO of Sevan Drilling and in various finance / controller roles with Sevan Marine, Transocean, and Texaco Brazil</li> </ul>
Ricardo Bicudo, COO	<ul> <li>Nearly two decades of experience in the oil and gas industry, specifically within subsea umbilicals, risers, and flowlines (SURF) and offshore construction and engineering and has been with Seabras JV since 2013</li> <li>Prior experience in operational roles with Acergy and Subsea7</li> </ul>
Flavio Alves, Chief Compliance Officer	<ul> <li>17 years of experience in compliance and management positions as internal counsel for large companies in engineering and subsea services, consulting, and IT</li> <li>Prior legal experience at Promon Engenharia, Peixe Urbano, and Accenture</li> </ul>



### Seabras JV Fleet Overview

#### Fleet Overview<sup>(1)</sup>













	Diamante	Topazio	Onix	Jade	Rubi	Esmeralda
Year Delivered	2014	2014	2015	2015	2016	2015
Yard	IHC Merwede	OSX				
Dimensions	146m x 30m	134m x 24m				
Specifications	Flexlay 550t DP Class 2 3,000m Depth	Flexlay 300t DP Class 2 2,500m Depth				
Main Deck Depth	13m	13m	13m	13m	13m	10m
Main Crane Type NOV	250t	250t	250t	250t	250t	50t
Storage (tons of product)	2,500t / 1,500t	2,350t / 650t				
Accommodation	120 people	100 people				
Lowering Depth	3,000m	3,000m	3,000m	3,000m	3,000m	2,500m
ROV	Two-150hp Workclass	Two-150hp Workclass	Two-150hp Workclass	Two-150hp Workclass	Two-150hp Workclass	Two-150hp Workclass

Notes: (1) Diamante and Topazio are currently chartered by Bram Offshore under a strategy to change their original flag from Panama to Brazil



# Seabras JV Fleet Status Report

Seabras JV Fleet Status Report <sup>(1)</sup>							
<u>Vessel</u>	<u>Location</u>	<u>Flag<sup>(2)</sup></u>	<u>Client</u>	<u>Contract</u> <u>Commencement</u>	Contract Expiration	Current Dayrate <i>(in</i> thousands \$USD) <sup>(3)</sup>	
Diamante	Brazil		Petrobras	Oct-21	Apr-25	\$140	
Topazio	Brazil		Petrobras	Mar-22	Mar-25	\$140	
Onix	Brazil	*	Petrobras	Sep-15 Sep-23	Sep-23	\$263	
OHIX	DI άΖΙΙ	*	Enauta	Feb-24	Dec-24	\$137	
Jade	Brazil	* *	Petrobras	Feb-16	Apr-24	\$263	
Rubi	Brazil	* *	Petrobras	Aug-16	Sep-24	\$263	
Esmeralda	Brazil		Petrobras	Apr-16	Jul-24	\$191	

### Seabras JV Industry Overview and Positioning

Seabras JV has large market share and one of the strongest fleets amongst competitors in the Brazilian PLSV market, which has high barriers to entry, in addition to having delivered on projects outside of a typical PLSV's capabilities

#### **Competitive Positioning Overview**

- Seabras JV has large market share (~32%) in the Brazilian PLSV market and has historically had strong operational performance (averaging ~97% technical utilization since inception)
  - The Brazilian PLSV market, specifically, has high barriers to entry given the technical requirements demanded by the harsh conditions
- Additionally, Seabras JV has earned multiple awards from within Petrobras' PLSV category, including:
  - 2017 1st Place Petrobras Best Supplier (PLSV Category) and HSE Best Supplier (PLSV Category)
  - 2018 1<sup>st</sup> Place Petrobras Best Supplier (PLSV Category)
  - 2022 1st Place Best PLSV on the Fleet for Jade
- In addition to strong utilization within its fleet, Seabras JV has successfully delivered on tasks outside of a PLSV's normal scope of work including, but not limited to:
- A 16-inch jumper installations (which its competitors declined to perform)
- B Giant vertical connection module installations (in which it was the only competitor able to find a solution for the client)
- C Installation of heavy subsea equipment (including manifolds, subsea trees, and pipeline end manifold systems)
- D Structural integrity inspection within steel armor wire with the use of WROV
- E Retrieval of bundles (three simultaneous flexible lines) up to worktable for brownfield revitalization
- Petrobras, the sole contractor in the Brazilian market, currently operates all 19 PLSVs and are expected to need 23 PLSVs to complete Brazilian investments

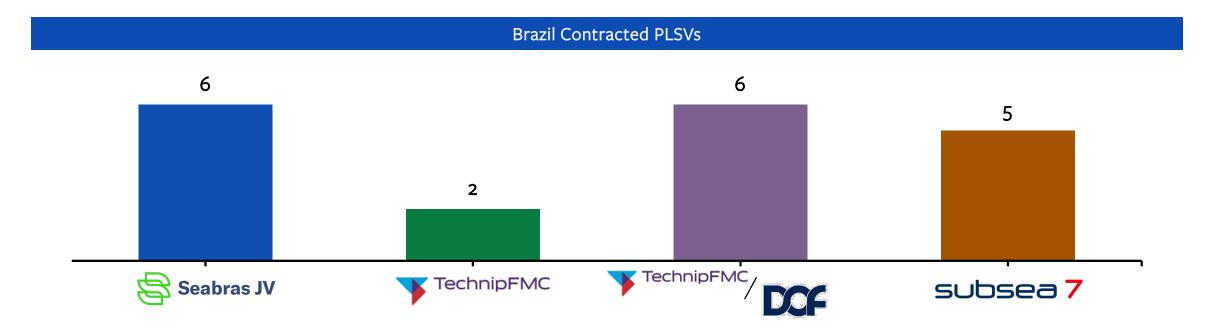
Sources: ABG Sundal Collier Credit Research, Rystad Energy




### Seabras JV Industry Overview and Positioning (cont'd)

#### Brazilian PLSV Market

- There are currently 19 PLSVs on contract in Brazil 18 of which working under contract with Petrobras
  - A key aspect of Petrobras' strategic plan for the next five years is investments in deep and ultra-deep waters, which provides strong tailwinds for future PLSV demand
- Additionally, IOCs such as Equinor, Shell, and Enauta (who recently assigned a contract to Seabras JV), among others, are expected to supplement demand for pipelay assets in Brazil



Source: Rystad Energy as of October 2022



### Overview of Current PLSVs in Brazilian Market

Current Brazilian PLSV Market Contracts							
#	Vessel	Manager	Contract End	Client	Flexlay (t)		
1	Diamante	Seabras JV	2025	ER PETROBRAS	550		
2	Topazio	😂 Seabras JV	2025	BR PETROBRAS	550		
3	Onix	Seabras JV	2023	ER PETROBRAS	550		
4	Jade	Seabras JV	2024	ER PETROBRAS	550		
5	Rubi	Seabras JV	2024	BR PETROBRAS	550		
6	Esmeralda	Seabras JV	2024	BR PETROBRAS	300		
7	Coral de Atlantico	TechnipFMC	2025	BR PETROBRAS	550		
8	Deep Star	TechnipFMC	n/a	ER PETROBRAS	550		
9	Skandi Açu	TechnipFMC/DQF	2023	BR PETROBRAS	650		
10	Skandi Buzios	TechnipFMC / DCF	2024	ER PETROBRAS	650		
11	Skandi Recife	TechnipFMC/DOF	2025	ER PETROBRAS	300		
12	Skandi Olinda	TechnipFMC/DOF	2026	ER PETROBRAS	300		
13	Skandi Vitória	TechnipFMC/DOF	2025	ER PETROBRAS	350		
14	Skandi Niteroi	TechnipFMC/DQF	2025	ER PETROBRAS	270		
15	Seven Waves	subsea 7	2024	ER PETROBRAS	550		
16	Seven Rio	subsea 7	2025	ER PETROBRAS	550		
17	Seven Cruzeiro	subsea 7	2025	ER PETROBRAS	550		
18	Seven Sun	subsea 7	2025	BR PETROBRAS	550		
19	Seven Pacific	subsea 7	n/a	equinor	260		

Source: Rystad Energy as of October 2022

Notes: (1) Excludes contract with Enauta ending in 2024

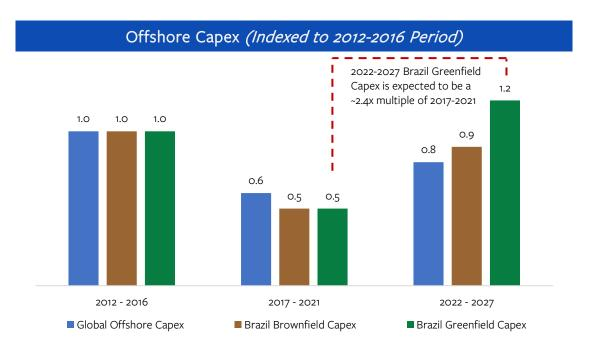


### Expected Tailwinds Driven by Increasing Brazil Offshore Spend

In the coming years, Brazil is expected to experience a significant increase in offshore capex, with Petrobras accounting for a majority of the nearly \$125 billion of Brazilian capex expected through 2027

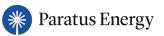
#### **Competitive Positioning Overview**

- In the coming five years, offshore capex within Brazil is expected to experience a significant increase
  - Relative to the last five years, in the next five years, greenfield capex is expected to grow by ~140%
  - Petrobras is expected to spend the majority of this capex, as highlighted below
    - Petrobras expects to implement 18 new FPSOs (~50% of the world's FPSOs) over the next five years, which will further drive demand for PLSVs

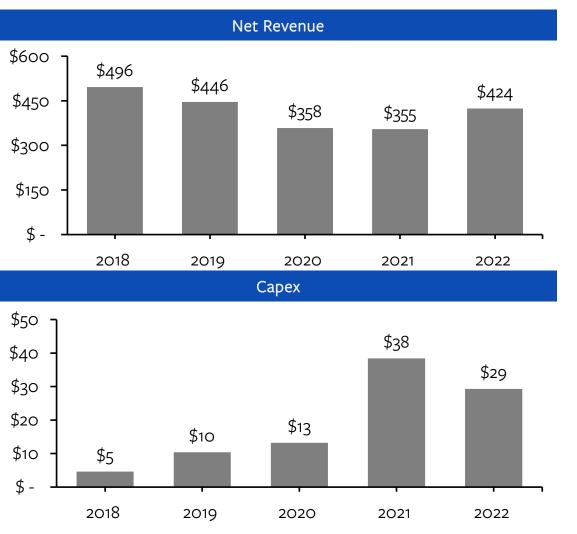




Sources: Rystad Energy, Petrobras Strategic Plan




### Seabras JV Historical Financials





Notes: \$ in millions



# Seabras JV Capital Structure

Seabras JV Capital Structure (As of June 30, 2023)								
(\$ in millions)	Amount	Rate	Maturity	Vessels Pledged				
Esmeralda Facility	\$108	3.8% <sup>(1)</sup>	11/26/32	Esmeralda				
Total Debt <sup>(2)</sup>	\$108							
(-) Cash and Restricted Cash	(29)							
Net Debt	\$79							

Notes: (1) 2.85% Local / 4.50% Foreign (2) Does not include shareholder loans

34







### SeaMex Overview

- SeaMex Group, a wholly-owned subsidiary of Paratus, is an international offshore driller that owns a fleet of five high-specification jack-up rigs: Defender,
   Courageous, Intrepid, Oberon, and Titania
- At present, all 5 Seamex jack-ups rigs are operating in Mexico, under firm contracts with Pemex
  - As of June 30, 2023, SeaMex had a backlog of approximately \$456 million
- Since 2022, SeaMex has received over \$600 million of total payments from Pemex
  - SeaMex has had a strong, long-standing commercial relationship with Pemex, with its five jack-ups working for Pemex since 2014
- Seadrill Management Ltd. currently performs substantially all of SeaMex's management and administrative functions pursuant to a management services agreement; however, SeaMex is in the process of transitioning management and administrative functions in-house and announced the hiring of Raphael Siri as CEO in 2Q 2023
  - Seadrill's management activities will largely be phased out in 3Q 2023
- As of June 30, 2023, SeaMex had net <u>cash</u> position of approximately \$75 million



Notes: (1) As of July 31, 2023



## SeaMex Key Highlights



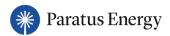


Significant demand for jack-ups in Mexico driven by favorable industry tailwinds, with ability to work and relocate jack-ups outside of Mexico based on future tenders

Industry-leading EBITDA and free cash flow margins with low capital investment requirements

Substantially delevered balance sheet with a net cash position

Notes: (1) As of 2Q23



#### SeaMex Fleet Overview

#### Fleet Overview











	Defender	Courageous	Intrepid	Oberon	Titania
Built	2007	2007	2008	2013	2014
Dimensions	243ft x 206ft x 26ft	234ft x 206ft x 26ft	297ft x 218ft x 26ft	231ft x 250ft x 31ft	231ft x 249ft x 31ft
Specifications	LeTourneau Super 116-C	LeTourneau Super 116	LeTourneau Super 116-C	F&G JU2000E	F&G JU2000E
Displacement (At Loadline)	25,800 st	25,800 st	25,800 st	22,995 st	25,347 st
Accomoodation	102 Persons	110 Persons	102 Persons	140 Persons	140 Persons
Cranes	1 x LeTourneau PCM 120ss 120 ft Boom 2 x LeTourneau PCM120ss 100 ft Boom	1 x LeTourneau PCM 120ss 120 ft Boom 2 x LeTourneau PCM120ss 100 ft Boom	3 x LeTourneau PCM120ss 120 ft Boom	3 x NOV Amclyde KP-72 36.5 ft Boom	3 x Liebherr CBO 3600- 75 120 ft Boom
Water Depth (feet)	350	350	350	400	400
Drill Depth (feet)	30,000	30,000	30,000	30,000	30,000



#### SeaMex Fleet Status Report

#### SeaMex Fleet Status Report (as of 2Q23)

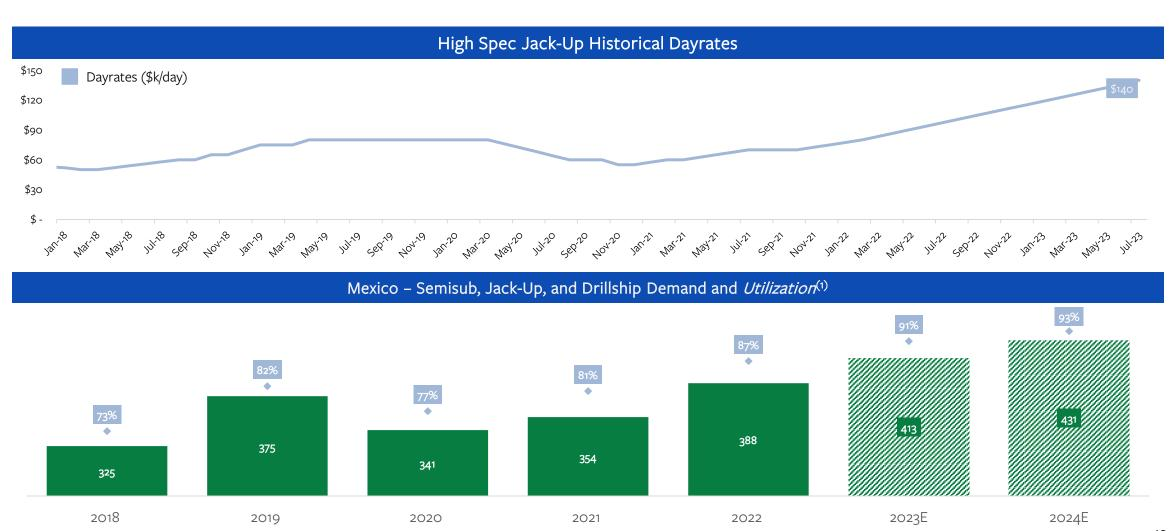
<u>Vessel</u>	<u>Location</u>	<u>Flag</u>	<u>Client</u>	<u>Contract</u> <u>Commencement</u>	<u>Contract</u> Expiration	<u>Dayrate Floor</u>	<u>Dayrate Cap</u>	Dayrate <sup>(1)</sup>
Defender	Mexico	<b>(</b> ***	PEMEX	Mar-20	Jan-26	\$109,000	\$155,000	Market-indexed
Courageous	Mexico	<b>(</b> ***	PEMEX	Mar-20	Nov-26	109,000	155,000	Market-indexed
Intrepid	Mexico	<b>(</b> ***	PEMEX	Mar-20	May-26	109,000	155,000	Market-indexed
Oberon	Mexico	<b>(</b> ***	PEMEX	Mar-20	Oct-25	123,000	171,500	Market-indexed
Titania	Mexico	<b>(</b> ***	PEMEX	Mar-20	Early Q4 2023 <sup>(2)</sup>	123,000	171,500	Market-indexed

Notes: (1) Dayrates based on Global High Specification Jack-Up Average Index taken from the Drilling Rig Monthly issued by Clarkson Research (2) Titania continues to operate under contract with Pemex to complete work on an existing well, which is estimated to be completed in early 4Q 2023



#### SeaMex Industry Overview and Positioning

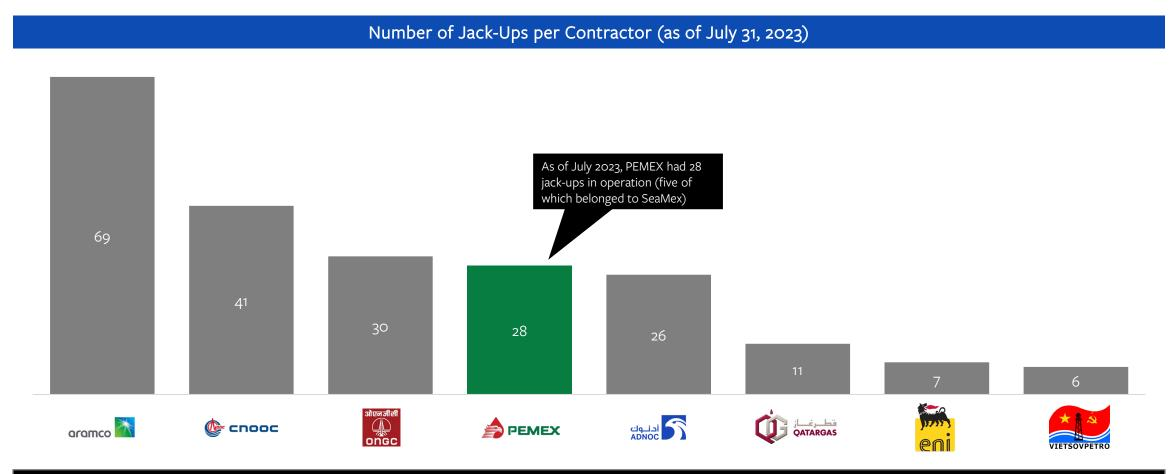
Strength in the oil and gas markets and various other factors have driven increased jack-up demand, utilization, and dayrates globally and within Mexico





# SeaMex Industry Overview and Positioning (cont'd)

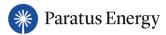
SeaMex's five jack-ups are under contract with one of the largest worldwide jack-up Contractors



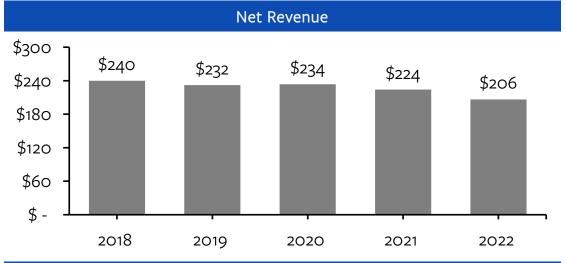
SeaMex jack-ups may also have the ability to relocate to other markets and / or diversify its customer base upon current contract expirations.

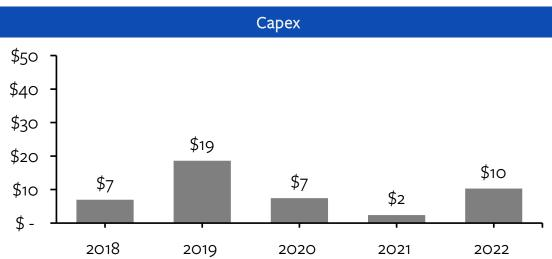
SeaMex is opportunistically evaluating all related options

Source: S&P Global RigBase (as of 07/12/2023)

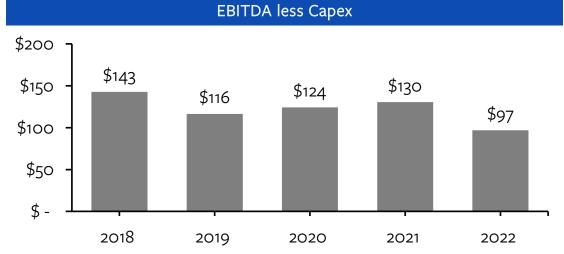


#### SeaMex Historical Financials







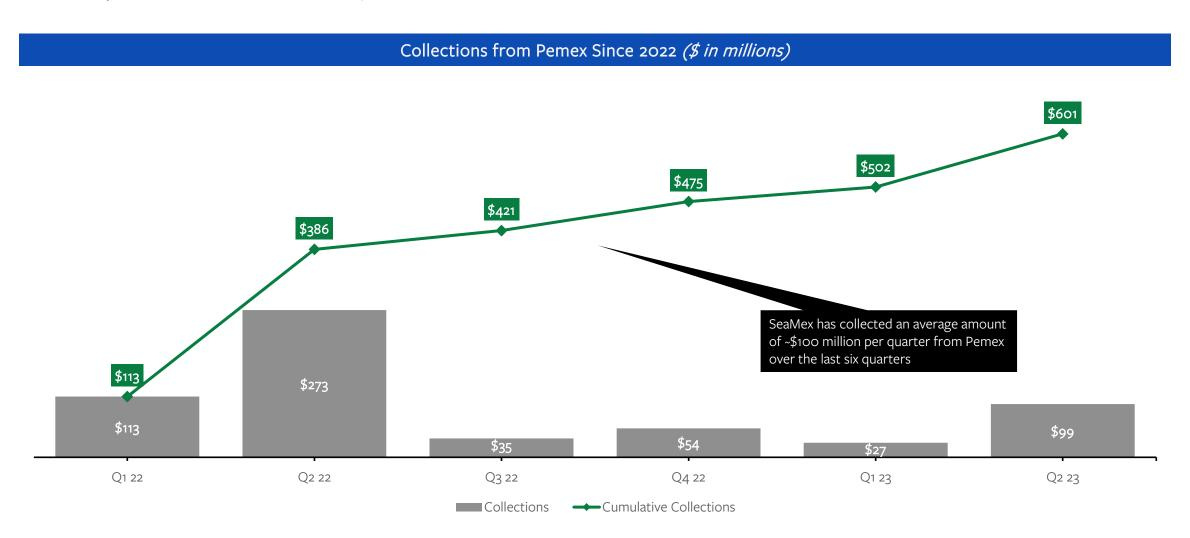


Notes: \$ in millions



#### Historical Collections from Pemex

Since 2022, SeaMex has collected more than \$600 million from Pemex





# SeaMex Capital Structure

SeaMex Capital Structure (As of June 30, 2023)						
(\$ in millions)		Amount	Rate	Maturity		
SeaMex Notes		<del>\$46</del>	12% PIYC	<del>8/31/24</del>		
Total Debt <sup>(1)</sup>	SeaMex Notes were fully	\$46				
(-) Cash and Restricted Cash	repaid on July 18, 2023	(121)				
Net Debt		(\$75)				

Notes: (1) Total debt reflected prior to any intercompany debt

# **Archer**





#### **Archer Overview**

Archer is an oilfield services company that was established in 2007

- Archer provides oilfield products and services, including drilling and well services as highlighted below:
  - Drilling Services: Platform drilling, land drilling, modular drilling rigs, engineering services, and equipment rentals
  - Well Services: Tools and services in critical processes such as well construction, well completion, well intervention, and well plugging and abandonment
- Archer is an oilfield services company established in 2007 as a spin-off of Seadrill's Well Service division
- Archer operates with its largest footprint in Norway, the United Kingdom, and Argentina, with additional operations worldwide
- Archer is publicly traded on the Oslo Stock Exchange under the ticker ARCH
- For further information about Archer, visit <a href="www.archerwell.com">www.archerwell.com</a>

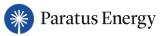




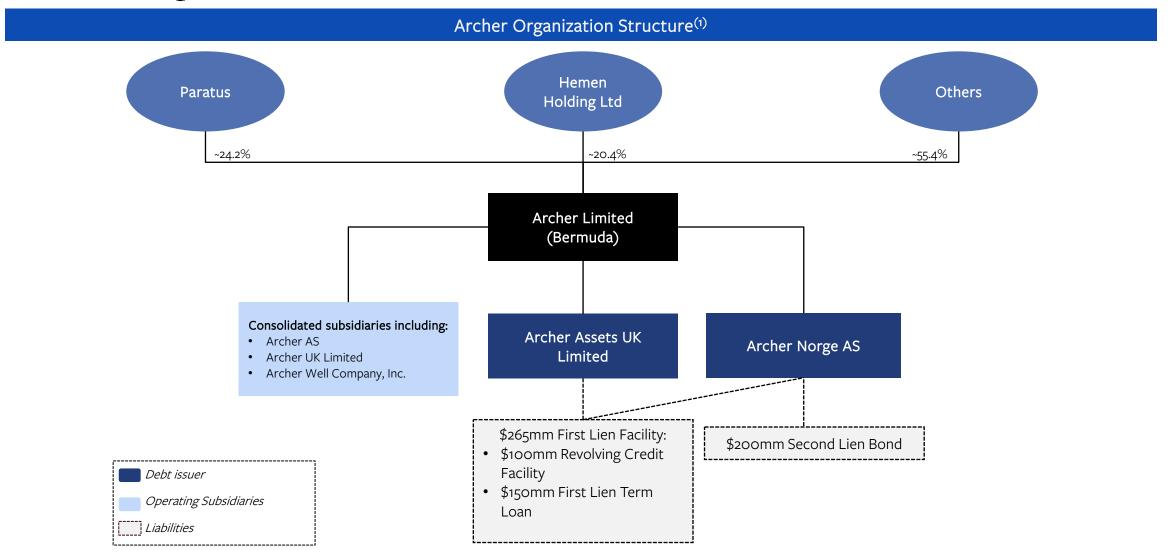
#### Archer Recapitalization

Pro forma for the Archer Recapitalization, Paratus holds approximately 24% of Archer

- Since 2016, Archer has successfully reduced NIBD from \$796mm to \$395mm<sup>(1)</sup> pro forma for the Archer Recapitalization demonstrating strong ability to consistently deleverage, even during challenging market conditions
- On March 6, 2023, Paratus subscribed to a \$15.5 million equity investment in Archer as part of Archer's broader efforts to refinance its existing capital structure ("Archer Equity Subscription")
- In addition, Paratus converted its subordinated \$15.9 million loan to Archer for new shares at an implied value of \$20.0 million (collectively with the Archer Equity Subscription, "Archer Recapitalization")
- Pro forma for the Archer Recapitalization, Paratus increased its ownership stake in Archer from 15.5% to approximately 24%<sup>(2)</sup>
- The Archer Recapitalization was completed in April 2023
- As part of the Archer Recapitalization transaction:
- Deleveraging: Archer reduced its net debt by approximately \$93 million thus reducing leverage from 5.3x to 3.7x on a 2023e basis (3)
- Extended Runway: Archer extended its debt maturities to 2027 (by over four years) and significantly extended its runway



#### Archer Corporate Structure





#### Archer Overview & Industry Positioning

#### **Platform Operations Well Services** Wide range of offshore drilling High-end products and services aimed at operations, engineering, and maintenance improving well performance and management services extending well life

Offerings include drilling completion,

intervention, and plug and abandonment

- Global reach continuously expanded through deployment of new technology
- Drilling and workover services the entire well lifecycle

Land Drilling

- Owns and operates fleet of advanced drilling, workover, and pulling units
- Focused on Latin America with main operations in Argentina
- 50% of Iceland Drilling, which has annual revenue of approximately \$40 million

Geothermal

 New business lines and expanded offering to drive further revenue generation and continued growth



• Portfolio includes platform rigs, semi-

North Sea focused operation based on

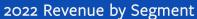
submersibles, and modular rigs

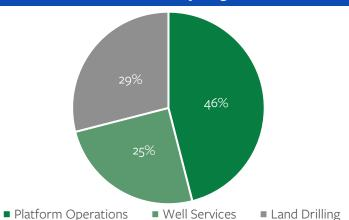
long-term contracts



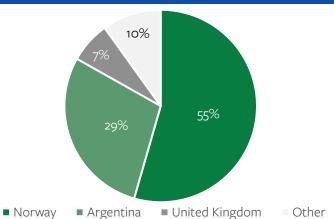




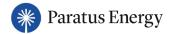




#### 2022 Revenue by Geography



Source: Archer 2022 Annual Report



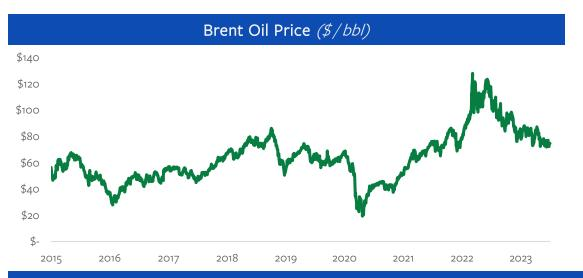
# Well-Positioned in Segments with Attractive Long-Term Outlook

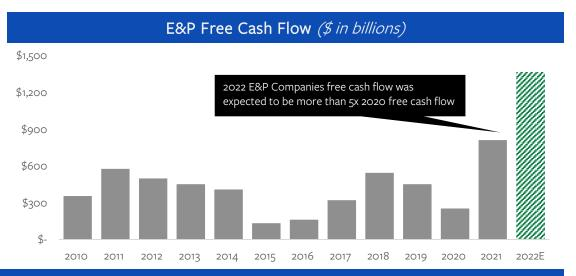
Business Segment		Key Regions	Sentiment <sup>(1)</sup>	Outlook	
Platform Operations	Platform Drilling	North Sea / Global	-	Norwegian market set to be relatively stable and moderately increase over next few years with Archer becoming the late life partner for major operators	
	Modular Rigs	North Sea / Global		<ul> <li>UK market likely to rebound from a very low level on energy security, new policy, sustained high oil prices, as well as some large P&amp;A and decommissioning projects maturing</li> <li>Modular Rigs are well-suited for the expected upcoming UK P&amp;A</li> </ul>	
	Engineering	North Sea		Engineering largely following Platform Drilling and Modular Rigs activity due to increased demand from drilling contractors	
Well Services	Oiltools / Wireline	Norway and Global Offshore		<ul> <li>Development tied to global E&amp;P expenditure, but largely linked to increased penetration of products and services both with clients and in new geographies</li> <li>Well-positioned to penetrate prosperous regions in Brazil and Africa which will drive</li> </ul>	
	Romar / Baker's UK Coil Tubing	UK and Global Offshore		<ul> <li>Well-positioned to penetrate prosperous regions in Brazil and Arrica which will drive earnings</li> <li>UK well intervention market is expected to return from low activity in '22, increasing demand for well services within this market. Drilling and well intervention related products are applicable in all phases from exploration to abandonment</li> </ul>	
Land Drilling	Land Drilling Vaca Muerta	LatAm Onshore		Drilling activity in Vaca Muerta is expected to pick up over next few years, on the back investment in additional pipeline and robust international prices for oil and gas	
	Land Drilling South	Southern Argentina	-	• Government encourage operators in the South to increase drilling for export of oil. Oil operators are reluctant to increase investments and market not expected to improve as Vaca Muerta offer better returns	
	Land Drilling Bolivia	LatAm		Market activity somewhat muted as international operators have steadily left the country to the national oil company. Drilling activity in country to restart but at a moderate level	
Geothermal	Iceland Drilling 50%	Iceland / NZ / Caribbean / Other	1	<ul> <li>Rystad estimates 12% CAGR in geothermal drilling and well services until 2030</li> <li>Geothermal energy is expected, together with other renewable sources, to account for 35% of the revenues by 2040 and yield long-term sustainability</li> </ul>	

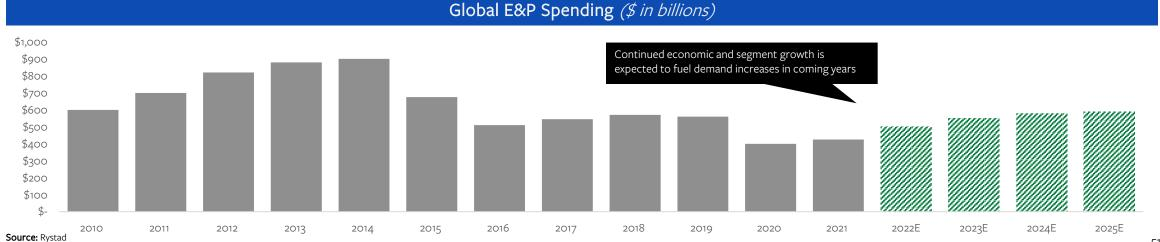


## Archer Overview & Industry Positioning (cont'd)

Industry tailwinds, including strength in commodity prices, have improved sentiment and are expected to drive global activity in the sector beyond pre-pandemic levels









## Archer Overview & Industry Positioning (cont'd)

Archer's market-leading position in the North Sea is well-positioned to capitalize on industry tailwinds and expected future increases in spending within the region

#### **Market Positioning**



- Decade-long track record of global operations within energy services
- Well positioned in the North Sea with solid client relationships with major oil producers in the market
- Market leader in the North Sea for platform operations with 50% market share on the NCS and 44% on the UKCS

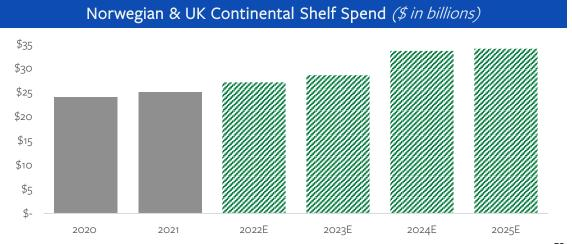


- UK market expected to rebound on the back of sustained high gas and oil prices, energy security concerns, and substantial platform to decommissioning
- The operators have substantial plans to increase the well P&A activity in the UK market, a business segment where Archer has extensive experience and a leading position



- Demand for engineering services in the North Sea is increasing
- Segment largely follows Platform Drilling and Modular Rig activity
- Increase activity outside core business following the energy transition

# Archer Market Share Platform Operations(1) UK Continental Shelf Norweigan Continental Shelf Archer Others

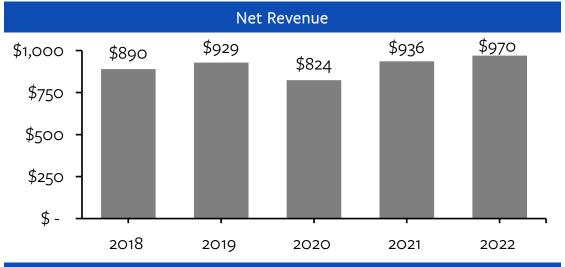


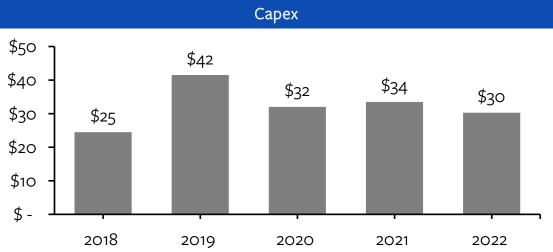
**Source:** Archer 2022 Pareto Conference Presentation, Rystad, Archer Management **Notes:** (1) As of 1Q22

52

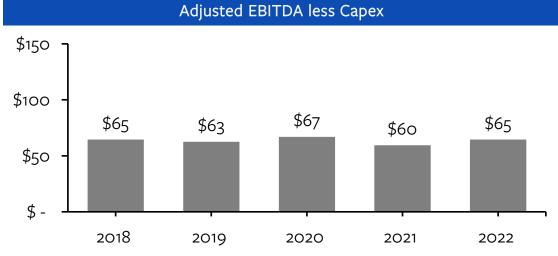


#### Archer Historical Financial Performance









**Sources:** Archer 2018 – 2022 Annual Reports **Notes:** \$ in millions



# Archer Capital Structure

Archer Capital Structure (As of June 30, 2023) <sup>(1)</sup>						
(\$ in millions)	Amount	Rate	Maturity			
Revolving Credit Facility	\$100	S + 3.0-5.5% Cash	4/3/27			
First Lien Term Loan	150	S + 3.0-5.5% Cash	4/3/27			
Second Lien Bond	200	S + 5.0% Cash + 5.0% PIK OR S + 12.0% PIK	7/3/27			
Other Loans and capital lease liability	12					
Total Debt <sup>(2)</sup>	\$462					
(-) Cash <sup>(3)</sup>	(68)					
Net Debt	\$395					

